

Fraser Gregory

Chief Financial Officer



Ali Sheneamer

Chief Commercial Officer



Disclaimer

- This presentation has been prepared by the management of Bupa Arabia ("The Company"). It does not constitute or form part of, and should not be construed as, an offer, solicitation or invitation to subscribe for, underwrite or otherwise acquire, any securities of the Company or any member of its group nor should it or any part of it form the basis of, or be relied on in connection with, any contract to purchase or subscribe for any securities of the Company or any member of its group, nor shall it or any part of it form the basis of or be relied on in connection with any contract or commitment whatsoever.
- The information included in this presentation has been provided to you solely for your information and background and is subject to updating, completion, revision and amendment and such information may change materially. Unless required by applicable law or regulation, no person is under any obligation to update or keep current the information contained in this presentation and any opinions expressed in relation thereto are subject to change without notice. No representation or warranty, express or implied, is made as to the fairness, accuracy, reasonableness or completeness of the information contained herein. Neither Bupa Arabia nor any other person accepts any liability for any loss howsoever arising, directly or indirectly, from this presentation or its contents.
- This presentation may include forward-looking statements that reflect the Company's intentions, beliefs or current expectations concerning, among other things, the Company's results of operations, financial condition, liquidity, performance, growth, strategies and the industry. These forward-looking statements are subject to risks, uncertainties and assumptions and other factors that could cause the Company's actual results of operations, financial condition, liquidity, performance, prospects, growth or opportunities, as well as those of the markets it serves or intends to serve, to differ materially from those expressed in, or suggested by, these forward-looking statements. The Company cautions you that forward-looking statements are not guarantees of future performance and that its actual results of operations, financial condition and liquidity and the development of the industry in which the Company operates may differ materially from those made in or suggested by the forward-looking statements contained in this presentation. In addition, even if the Company's results of operations, financial condition, liquidity and growth and the development of the industry in which the Company operates are consistent with the forward-looking statements contained in this presentation, those results or developments may not be indicative of results or developments in future periods. The Company and each of its directors, officers and employees expressly disclaim any obligation or undertaking to review, update or release any update of or revisions to any forward-looking statements in this presentation or any change in the Company's expectations or any change in events, conditions or circumstances on which these forward-looking statements are based, except as required by applicable law or regulation.
- This document and any materials distributed in connection with this document are not directed to, or intended for distribution to or use by, any person or entity that is a citizen or resident or located in any locality, state, country or other jurisdiction where such distribution, publication, availability or use would be contrary to law or regulation or which would require any registration or licensing within such jurisdiction.
- The distribution of this document in certain jurisdictions may be restricted by law and persons into whose possession this document comes should inform themselves about, and observe any such restrictions.

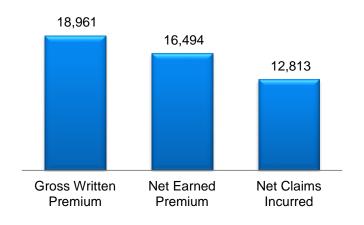
Private Medical Insurance Market Potential - Population



The Saudi Insurance Market Report: Gross Written Premium (GWP)- Medical Sector SR (m)

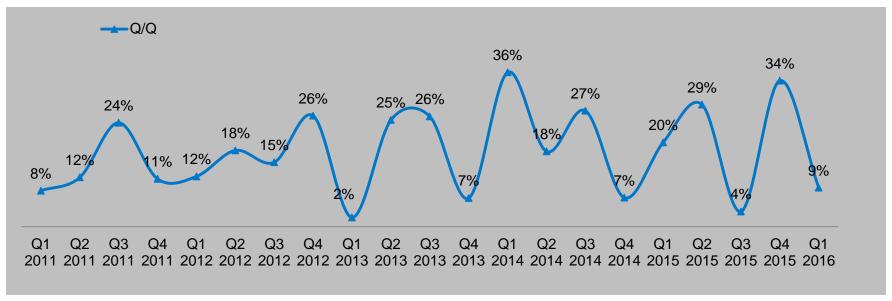
Gross Written Premium	2006	2007	2008	2009	2010	2011	2012	2013	2014	2015	Q1 2015	Q1 2016
Total Medical Insurance	2,222	3,065	4,805	7,292	8,690	9,802	11,154	12,927	15,789	18,961	4,968	5,423
Bupa Arabia	367	597	941	1,347	1,749	1,993	2,194	3,177	5,740	7,328	2,079	2,446
Bupa Arabia Market Share	16.5%	19.5%	19.6%	18.5%	20.1%	20.3%	19.7%	24.8%	36.3%	38.6%	41.8%	45.1%

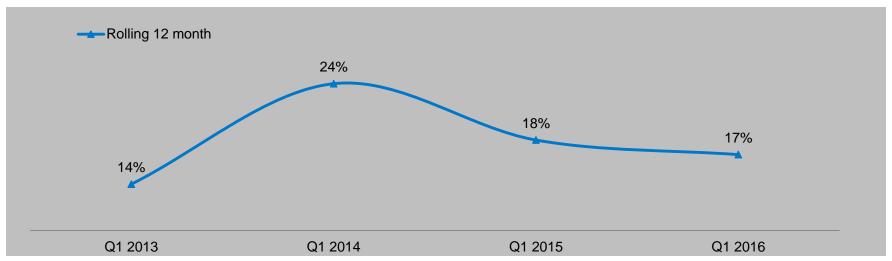
2015 Medical Insurance Performance SR (m)



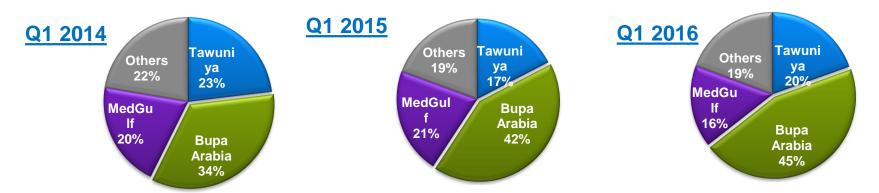
- Bupa Arabia CAGR between 2006-2015 is 39%
- Medical insurance CAGR between 2006-2015 is 27%.
- 2015 Medical insurance Loss ratio reached 78%. For 2014 Loss ratio was 79%.
- GWP retention rate is 96%
- Bupa Arabia Q1 2016 market share is 45.1%

Market Gross Written Premium Growth- Medical Sector





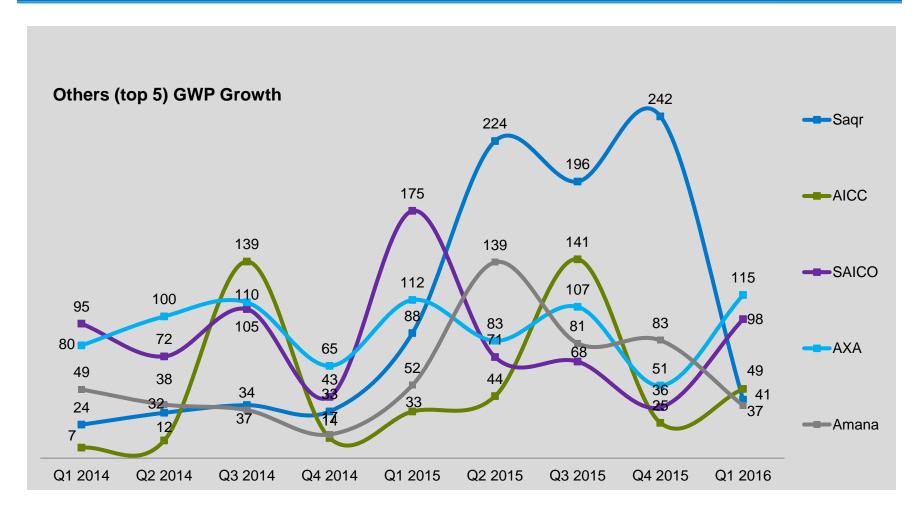
Market Share: Gross Written Premium- Medical Sector



- The medical sector GWP for Q1 2016 is SR 5.45 billion compared to SR 4.97 billion in Q1 2015.
- Bupa Arabia market share increased by 3.1% in Q1 2016 compared to Q1 2015
- Other (28 companies) market share is 19%

Medical sector:		GWP		2015/2014	2016/2015	LR		
SR (m) Q1	2014	2015	2016	growth	growth	2014	2015	2016
Bupa Arabia	1421	2079	2446	46%	18%	87%	86%	85%
Tawuniya	958	863	1063	-10%	23%	94%	83%	85%
MedGulf	843	1061	883	26%	-17%	85%	96%	86%
Others	926	964	1031	4%	7%	70%	71%	56%
Total	4148	4968	5423	20%	9%	85%	85%	80%

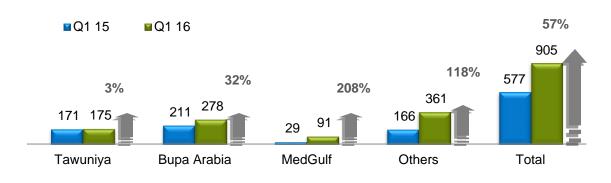
Others: (Smaller Companies)- SR (m)



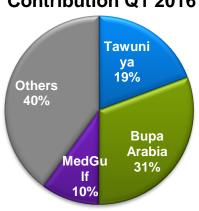
Top 5 smaller companies based on 2015 performance.

Health Contribution & All Lines Net Income SR(m)

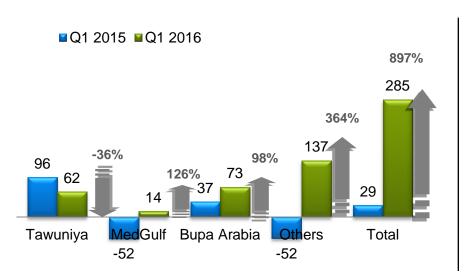
Health Underwriting Contribution Q1 (2015-2016)



Contribution Q1 2016



All lines Net Income(Pre-tax/Zakat) Q1 (2015- 2016)



Q1 2016 All lines Income: Net of unrealized gains/losses

■ Investment, Other Income, &Income after unrealized gains/losses

Ŭnderwriting



Summary- Key Financial Metrics

Bupa Arabia -SR(m)	Q1'16	Y/Y
GWP	2,446	18%
NEP	1,882	24%
Contribution	278	32%
Loss ratio(- is better)	85.2%	-0.82%
Expenses	209	16%
Net profit before zakat & tax	73	98%
EPS SR	0.91	98%

Bupa Arabia "Underlying" Results Q1 (2012-2016)

SR (m)-	2012	2013	2014	2015	2016
Underlying Trading Results	(23.9)	(17.1)	(18.6)	23.3	41.5
Investment Income & Other income	10.7	7.6	7.7	9.4	11.9
Bad Debt Provision (BDP)	15.1	(2.5)	(9.9)	4.1	19.2
One offs/Other income one off	-	8.0	-	-	-
Pre Tax Reported Results	1.9	(4.0)	(20.8)	36.8	72.6
Premium Earned	513	532	881	1514	1882
Underlying Trading Margin	-4.7%	-3.2%	-2.1%	1.5%	2.2%
Net Profit Margin	0.4%	-0.8%	-2.4%	2.4%	3.9%

Cost Base Profile: % Net Earned Premium

Bupa Arabia-	Q1 2014	Q1 2015	Q1 2016
Commissions	3.1	2.4	2.4
Levies/ Brand fees	2.7	2.3	2.2
Marketing/ Fulfilment	0.8	0.6	0.7
	6.6	5.3	5.3
Salaries/ Staff related/ Training	6.5	5.0	5.1
Others: IT/Property/ Travel	2.0	1.8	1.8
Total (Excluding Co-op Distribution & BDP)	15.1%	12.1%	12.2%

• Written is a more appropriate denominator; on this basis acquisition costs are at 4.1% in Q1 2014, 3.9% in Q1 2015, and 4.1% in Q1 2016.

^{*} Cost line items do not reconcile with the quarterly financial statement.

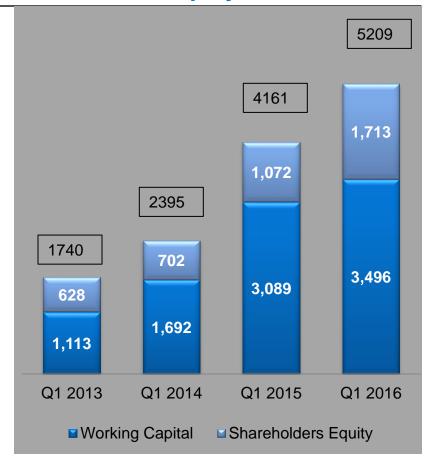
Balance Sheet- Key Facts Q1 (2013-2016) SR (m)



5209 98 4161 2395 5,030 1740 98 3,995 2,245 1,595 Q1 2013 Q1 2014 Q1 2015 Q1 2016

■Investments & Cash
■Goodwill
■Fixed Assets

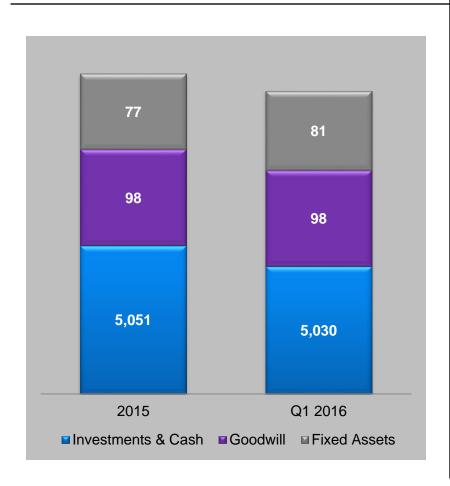
Working Capital+ Shareholder's Equity



Balance Sheet- Key Facts Q1 (2013-2016) SR (m)

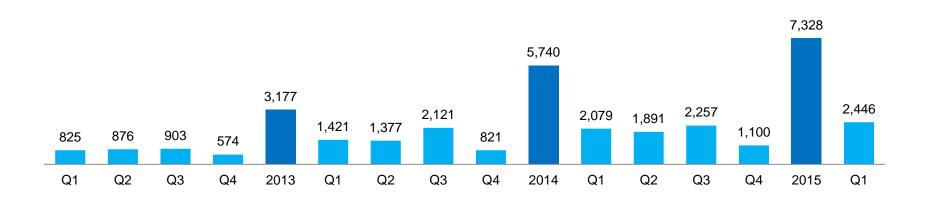
Assets

Working Capital+ Shareholder's Equity

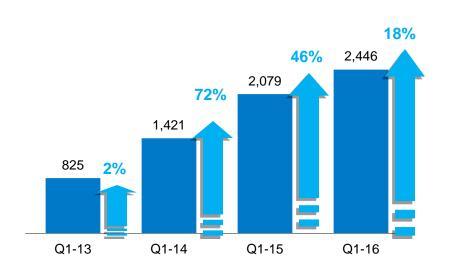




Gross Written Premium Q1 (2013-2016) SR (m)

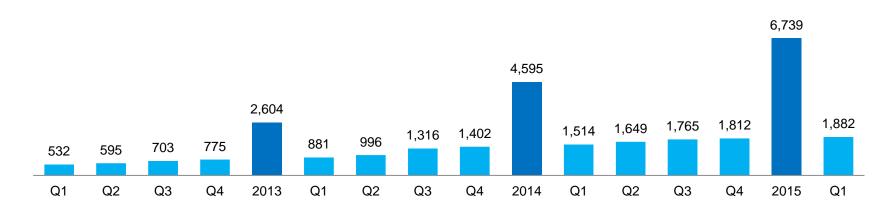


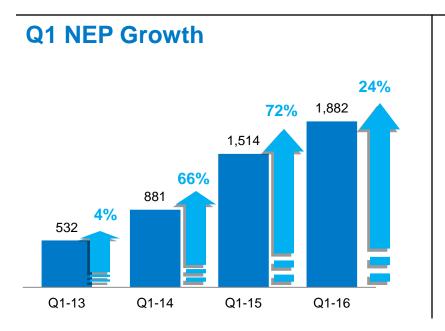
Q1 GWP Growth



 GWP CAGR is 44% from Q1 2013 –Q1 2016.

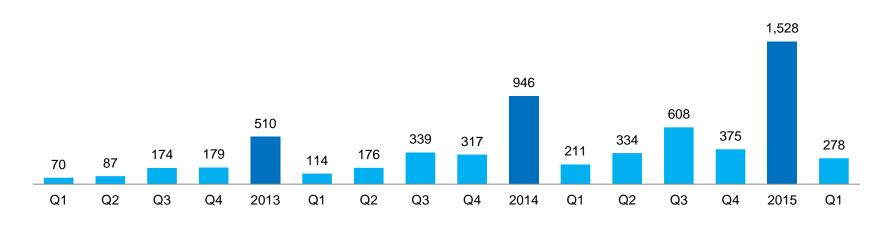
Net Earned Premium Q1 (2013-2016) SR (m)



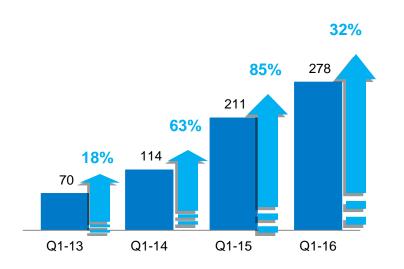


 GWP CAGR is 52% from Q1 2013 –Q1 2016.

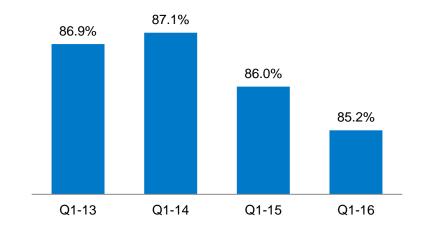
Contribution Q1 (2013-2016) SR (m)







Q1 Loss Ratio







The Past: A Health Insurance Pioneer in KSA

- One of the first health insurers in KSA
- A leader in the fight for enforcement of expatriate health cover
- Superior service and real differentiation for customers

The Present:
Leading the
Health
Insurance
Market
Through
Change

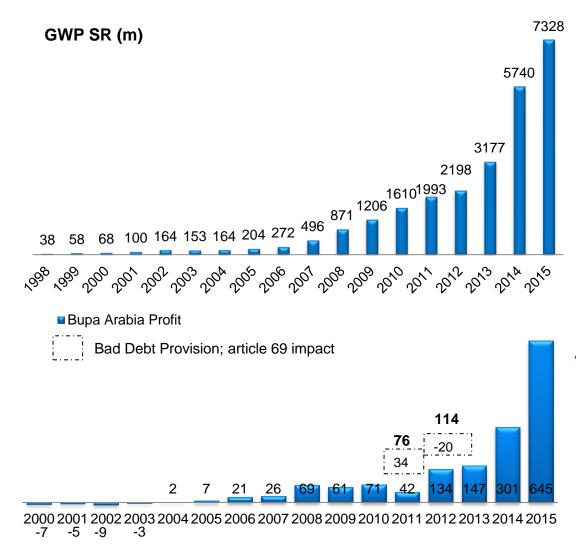
- The most efficient in a growing market
- Systematizing and continuous improvement in core processes
- Creating real differentiation on superior service and by offering customers unique healthcare expertise

The Future:
The Arab
World's
Foremost
Healthcare
Partner

 Bupa Arabia will be the greatest healthcare company in the Arab world







- BUPA Middle East (BME) was incorporated in 1997 as a JV between Bupa Group and Nazer Group.
- In 1999, a Royal decree mandated PMI for non-Saudis.
- In 2006 this was linked to visa renewal, igniting industry and BME growth.
- In 2008, BME changed from a JV to a public company and changed its name to Bupa Arabia. Bupa and the Nazer Group each own 26.25%, the remainder is owned by the public.

- In 2010, Bupa Arabia reached 1 million members.
- The largest health insurer (by GWP) in Saudi Arabia.
- In 2013, Bupa Arabia reached 2 million members.
- In 2014, It became the most profitable insurer (retained profit) in Saudi Arabia and had the biggest market share in the Medical Insurance.
- In 2015, we reached 3 millions members.





Our services have set industry standards. We have been recognized by various organizations for our value added benefits to our customers.

2006

- Best medical insurer,
 8th Best company to work Jeddah Chamber of Commerce
- E-business award. Middle East Insurance Awards, Bupa Active Service. •

2007

- for, Saudi Best Company Award.
- Best Call center Quality award, Insights Middle East Call center Awards.
- Best Medical Insurer. Jeddah Chamber of Commerce.

2008

- · E-business Award, Middle East Insurance Award, Msg. Bupa
- Best Company to work for, Saudi Best Company Award.
- · Best working Environment for women, Saudi best company award
- · Best Call center Quality award, Insights Middle East Call center Awards.

2009

- E-business award, Middle East Insurance awards. Basmah.
- 8th Fastest growing company award (SME sector) Saudi fast growth award.

2010

 Preferred CEO of the Year Award. Naseba & Kingdom HR Gathering

2011

- Best Saudi Company to work for. Best Workplace For Women Award
- Best Saudi Company to work For, for Insurance and Finance Service Sector Award

2012

Best Large Call Centre -**INSIGHTS Middle East** Call Centre Awards

2013

- Best Saudi Company to work for. Best Workplace For Women Award
- Best Saudi Company to work For, for Insurance and Finance Service Sector Award
- Best Call Centre in Middle East

2014

- The Best CSR imitative- international Finance Magazine.
- The Best CSR impact imitative award- Saudi Arabia CSR summit 2014.
- The Best CSR integrated Organization award- Saudi Arabia summit 2014.
- Top rating in building competitive" responsible employment standard"- King Khalid Foundation awards.
- Ranked 10th "Great place to Work" In Saudi Arabia.
- Best Saudi Company to work for- Female category.
- Best innovative Healthcare partnership in KSA for al Hilal FS..

2016

- Leadership role in orphan care by Ministry of Social Affairs
- Tal Nazer, awarded as the 2nd best Top CEO in KSA and Top CEO award for 2016 within GCC

2015

- · The best Insurance Company of the Year by Arabian Business
- · Tal Nar, awarded as Top CEO Middle East by Trends Magazine in conjunction with INSEAD business school
- 1st Ranking in 'Most Women Friendly Employer' award by HRDF
- 2nd Ranking in 'Excellence in Learning and Development' by HRDF
- Ali Sheneamer, awarded as 'Champion of Change' by 2rd Annual Talent and Diversity Leadership Forum

2020: Our Intent and Goals

Bupa Arabia is the greatest healthcare company in the Arab world. It is designed to deliver on its purpose. When it touches you, whether you are an employee, a customer or a community member, you will live a longer, healthier, happier life. We have written history.

A healthcare partner to millions more people



Health insurance that leads the market in unlocking access to highquality healthcare

Provision (e.g., clinics and hospitals) sufficient to shift the industry to a patient-centric, outcomes-focussed paradigm

Partnerships to tackle the most pressing healthcare needs

People love working at Bupa because of our amazing culture



We are leaders in all we do

We have an innovative and caring culture

We are loved by customers

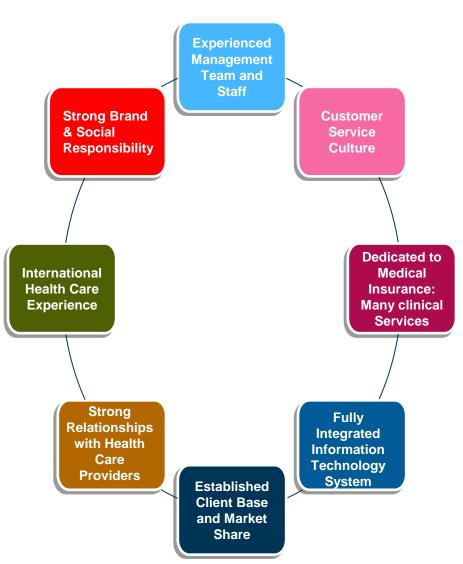
We have amazing talent

We consistently act according to our values

Extraordinary business performance



Bupa Arabia – Investment in Competitive Advantages



- •Key Business wins:
 - Nesma and Partners Contracting Co. (Oct 2015)
 - Al Rajihi Bank (Jan 2014)
 - Abdullatif Jamil Group (Jan 2014)
 - The Savola Group- Panda (Jan 2014)
 - SABIC (July 2014)
- •Opened regional office in Riyadh in 2014, grown headcount significantly.
- •New healthcare operations department:

2014: 800 K lives touched.

2015:1.5 M lives touched.

- Bupa World in Riyadh (Oct 2014)
- Football partnerships (July 2014)
- •Opened new claims department in Jeddah (Jan 2016).





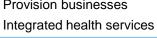
Bupa Group-International Strength

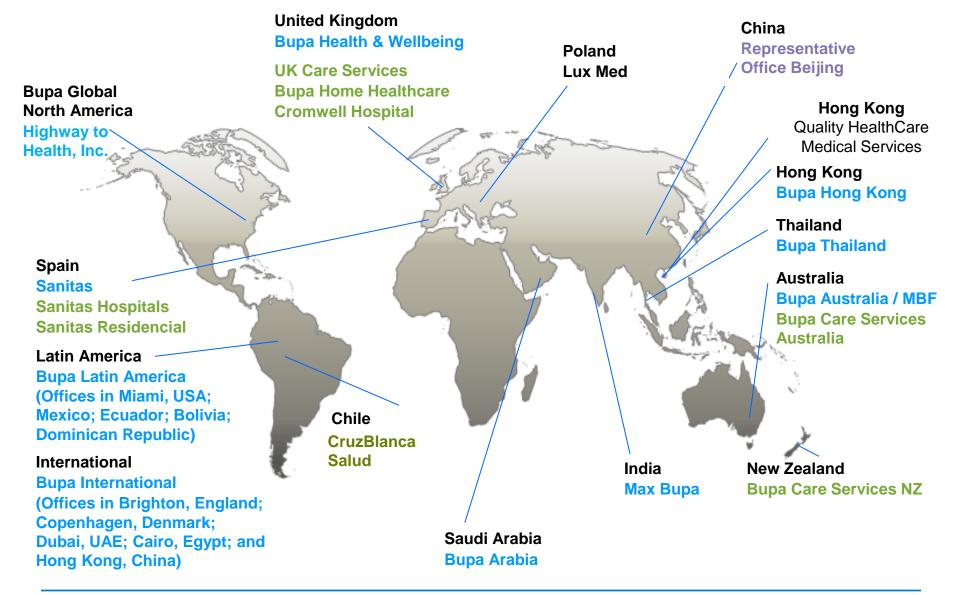
Total Countries sold to: 190

Total Revenue: £ 9.8 bn (As of Dec 2015).

Total employee headcount 84K.

Insurance businesses
Provision businesses







We're Better, Because of Our World Class Service

World Class
Customer Service



We transformed our call centre into a medical call centre by embedding doctors and nurses




We have the **best customer care** and VIP
unit handling end to end
issue resolution

We have our own **command centre** to monitor the customer inhospital experience live

Unparalleled Point of Care Attention



We have very dedicated inhospital teams ensuring resolution with the Insurance office and Bupa HQ



We have a professional, experienced provider relationship team to ensure the best relationship with with providers

Tebtom: Surrounding you with Care

Tebtom program- a set of unprecedented and unique healthcare services that transcend regular healthcare coverage













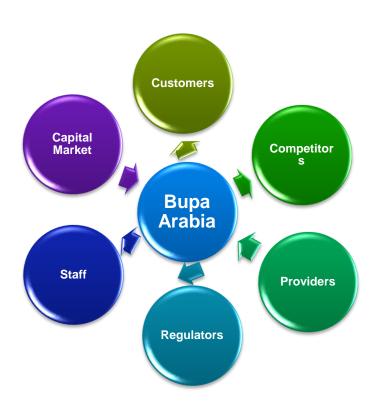




رعاية الحمل والأمومة Maternity Care



MARKET CONTEXT – 2016 FOCUS



❖ Macro Economic Environment

- Oil prices; Impact on GDP?
- Cost of living increases; impact on affordability and hospitals costs?
- Raise investment returns (yields improving) whilst balancing admissibility constraints

❖ CUSTOMERS

- Enhancing our proposition and service new CRM platform, HealthCare Operations
- Building scale in the Saudi Family segment

*** COMPETITORS**

 Managing the size and impact of extended payment term requests in a tightening credit market.

❖ PROVIDERS

- Containing price inflation and risks of cartel like behavior
- Build capability resources and IT to reduce fraud, abuse & overtreatment

*** REGULATORS**

Push for better enforcement and coverage of the public sector.

❖ PEOPLE

- Embedding, empowering and growing a rising workforce
- Providing the IT environment which supports greater customer service

